

# GST RETURN FILING



#### What is GST?



- GST stands for Goods & Service Tax
- GST is a unified indirect tax which composite almost all indirect taxes like VAT, CST, Service Tax and Excise duty.

#### When GST is chargeable?

GST is chargeable immediately when you selltaxable goods or render taxable services to your customer.

#### Who will pay GST?

GST is requiring to be paid by sellers of goods and services to the government.

#### Can we charge GST from customers?

Yes, you can charge GST from your customer just like you do earlier in the case of VAT and Service Tax.

# **How Much GST Rate Apply to my business?**

- ✓ GST rates ranges from 0% to 28% depends upon nature of goods and services.
- ✓ In some kind of goods, additional compensation cess is also chargeable like Pan Masala, Aerated Waters, Tobacco products, Motor vehicles, etc.

FindOut GST rates on your goods

Find Out GST rates on your services





# When to file GST Return?

Under GST, returns are required to be filledevery month.

Return	Purpose of Return	Due Date of filing return
GSTR 1	Outward Supplies of every month requires to be reported like  Sale Stock transfer to other branch Export Any other movement of goods	10 <sup>th</sup> of every next Month/Quarter*
GSTR 2	Inward Supplies of every month like  Purchase Import	Postponed till further notice
GSTR 1A	The purpose of this return is to rectify/resolve the mismatch in sales figures with your customers to whom you raise the tax invoice	Postponed till further notice
GSTR 2A	The purpose of this return is to rectify/resolve the mismatch in purchase figures with your vendor from whom you obtain the tax invoice	Postponed till further notice
GSTR 3B	<ul> <li>Final Monthly Return showing</li> <li>Tax on sale of goods &amp; services</li> <li>Input Credit on purchase</li> <li>Net Tax Payable</li> </ul>	20 <sup>th</sup> of every next month
GSTR 4	A business unit who opt the composition scheme.  Requires paying to subsidize tax rates ranges from 1% to 5% & file quarterly return	18 <sup>th</sup> from end of every quarter
GSTR 5	This return needs to be filed by Non-Resident Foreign Taxpayers who are doing business from the land of India	20 <sup>th</sup> from the end of the month
GSTR 6	This return needs to be filed by input service distributors who want to transfer their input tax credit.	13 <sup>th</sup> of every next month
GSTR 7	This return needs to be filed by those entities who are liable to deduct tax at source under GST	10 <sup>th</sup> of every next month
GSTR 8	This return needs to be filed by E-commerce operator to furnish the details of sales made on their platforms.	10 <sup>th</sup> of every next month
GSTR 9	This is an annual return under which details of all transactions occurred during the financial year needs to be filed.	31 <sup>st</sup> December of Next Year
GSTR 9A	This annual return needs to be filedby those who have opted for composition scheme. Under these details of all transactions occurred during the financial year needs to be filed.	31 <sup>st</sup> December of Next Year

<sup>\*</sup>Government of India has given relaxation to small business entities having annual turnover less than ₹1.50 Crore now they haveto file Quarterly return. To know more click here



# **Consequence on Non-filling of GST Return**

- ➤ Need to pay ₹20/- per day for not filing of GSTR-3B Return and ₹50/- per day on non-filing of other returns till such failure continues.
- Maximum penalty amount is ₹5,000/- each return failure

# Due date of GST tax payments?



You need to pay tax every month on or before 20th of next month/quarter and need to enter details of tax challan in GSTR-3B.

# **How to payGST?**

Under GST, every deposit can be made by internet banking or debit cards or National Electronic Fund Transfer or Real Time Gross Settlement even by credit cards also.



Page left blank intentionally	-
-------------------------------	---

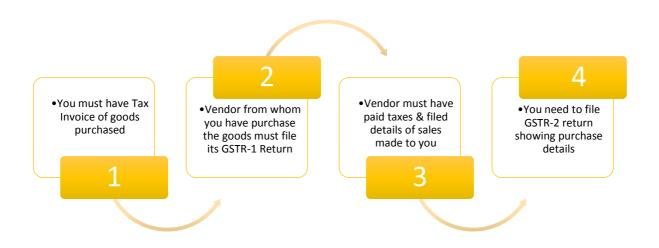


# **About Input Tax Credit under GST**

- ✓ Availment of GST Credit let you pay lesser taxes
- √ Saves your costs
- ✓ Increases your profit margin



### **How to avail Input Tax Credit under GST**



#### **General Elements of GST Invoice**



- ✓ Buyer's GSTIN and Address
- ✓ Unique Invoice Number
- ✓ Date of Invoice
- ✓ HSN Code/Accounting Code of Goods & Services sold HSN code is unique number provided to different goods. Click to view HSN code https://www.gst.gov.in/documents/HSN.pdf
  - $\neg$  for each line item of an invoice in case of multiple codes in an invoice
- ✓ Taxable & Invoice Value
- ✓ GST Tax Rate
- ✓ Tax Amount (CGST & SGST or IGST & / or Additional Tax)
- ✓ Place of Delivery/Place of Supply
  - ¬ only if different than the location of buyer



#### **COMPOSITION SCHEME UNDER GST**

Any business having annual turnover less than ₹2 Crore\* can opt for composition scheme under GST regime.

\*For Assam, Arunachal Pradesh, Manipur, Meghalaya, Mizoram, Nagaland, Tripura, Sikkim and Himachal Pradesh the above threshold limit is ₹1 Crore.

#### Benefit of composition scheme

- ✓ Need to file single quarterly return and get rid of three monthly returns phobia
- ✓ Pay small amount of tax on turnover

Manufacturer/ Trader	Restaurant (without alcohol)
1% of turnover	5% of turnover

- ✓ Not require to maintain detailed records
- ✓ Can provide auxiliary services up to ₹ 5 lakhs annually under the composition scheme.

#### **Disadvantage**

- ✓ Cannot avail input tax credit of purchases made
- ✓ Cannotissue tax invoice
- ✓ Cannot charge composition tax on invoice from customer as usually practice in case of **normal** GST scheme

#### Who can NOT opt for composition scheme?

- ✓ If Annual turnover exceeds ₹2 Crore
- ✓ If you involved in Inter State supplies
- ✓ All Service sector business
- ✓ Importer of goods & services

Relaxation announced on GST Composition Scheme on 23rd GST Council Meeting held. To know more <u>click here</u>



# **GST Compliance Rating**

#### GST online portal will maintain every business entity a

#### **Score Card** which is based upon

- ✓ Timely filing of tax returns
- ✓ Timely deposit of taxes
- ✓ Accuracy in return filing
- ✓ Minimized non-reconciliation of sales & purchase
- ✓ Other compliances of GST rules & regulation



#### **Benefits of Score Card**

- ✓ Easy to apply government tender. Surely in near future GOI shall give weight age to business entity who carry good GST Scorecard.
- ✓ Big MNCs will do business with small & medium entities who carry at least an average scorecard to avoid unnecessary mismatch in GST returns

#### **E-Waybill**



No Goods having value exceeds INR 50,000/- can be moved without having E-Waybill



- ✓ E-Way bill can be generated by registered supplier, buyer or transporter also online from GST portal
- ✓ E-Way Bill shall be valid for limited period based upon distance

#### Distance Validity Period

Less than 100 km	One day
100 km to 300 km	Three days
300 km to 500 km	Five days
500 km to 1000 km	Ten days
1000 km or more	Fifteen days

Note: - E-way bill system has been deferred until  $31^{\rm st}$  March 2018




# **Our Process**

# Send Documents

You are required to send requisite documents & Information to us over the email

STEP 01



STEP 02

# Pay online

Choose package and pay online with various payments mode available

# The Ideation

After your order is placed, A task shall be assigned to one of our dedicated professional who will take care of your assignment till completion, and with whom you may communicate anytime and track status

STEP

03





# The Initiation

Our dedicated team will prepare your Goods and Service Tax Return and intimate the tax liability with you





# The Submission

After Successful tax payment file your GST return

STEP **04** 

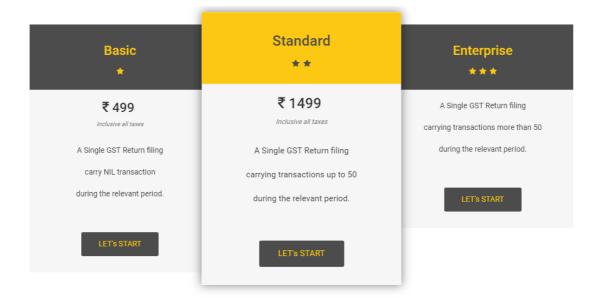
# The Delivery

Share the acknowledgement receipt obtained from government web-portal with you

STEP 05



# **OUR PACKAGES**





#### WHY CHOOSE US?



E-Startup India is a dedicated team of highly professional CA, CS and Advocates driving towards integration of technology with traditional practices to cater small businesses, start-ups and MSMEs throughout their business journey in today's fast moving and cost effective world.

As Indian economy is moving towards a digital era with an electrifying pace & where digital devices become a core tool for every business. E-Startup India make it simple for every businessman to sort out their legal, tax and financial compliances online while sitting at their place and get it done within a time bound and cost effective manner.



E-Startup India aims to serve you just like a traditional chartered accountant does, in your entire business journey, with a great personalization and at half of their price. How?

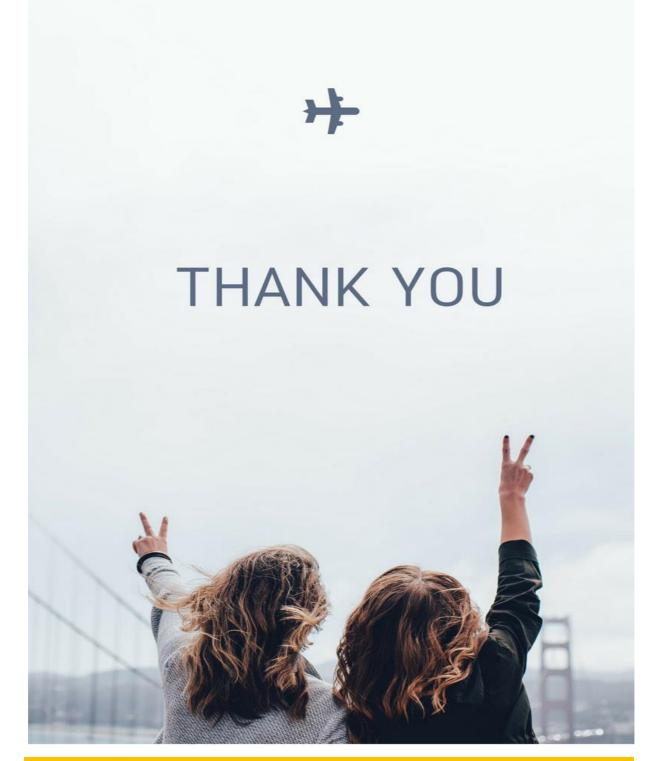
- ✓ We will serve you with the same personalization just like a traditional CA/CS/Advocate does
- ✓ We will always be there for you, from starting a business, throughout the business and in your entire business journey
- ✓ Remind you about all compliance due dates in advance over the email
- ✓ Clear all your small doubts directly from experts over the phone
- Assist you in doing all types of legal, financial and operational compliances

– Follow us on Social Media –



Post All Your Business Related Queries Here Our Experts Will Answer It within 24 Hours





# To know more visit us at

#### www.e-startupindia.com

Disclaimer: This document is for general guidance and informational purposes only, and does not constitute professional advice. You should not act upon the information contained in this communication without obtaining specific professional advice. No representation or warranty (express or implied) is given as to the accuracy or completeness of the information contained in this communication, and, to the extent permitted by law, E-Startup India, its members, employees and agents accept no liability, and disclaim all responsibility, for the consequences of you or anyone else acting, or refraining to act, in reliance on the information contained in this document, or for any decision based on it. Without prior permission of E-Startup India, this communication may not be quoted in whole or in part or otherwise referred to in any document.

